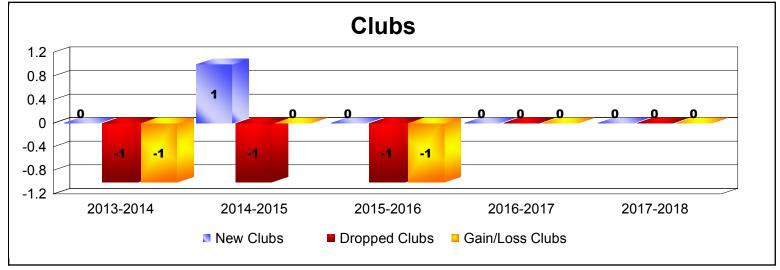
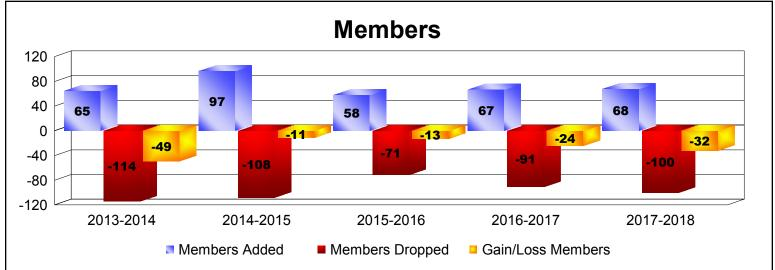
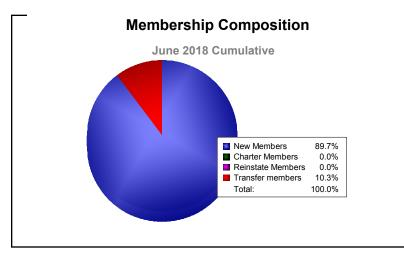
District 20 E2

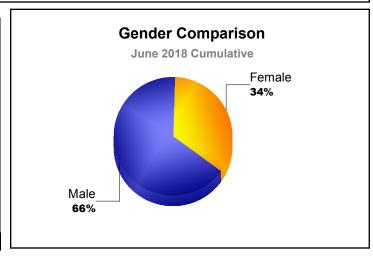
As of June 2018 Cumulative

Year	New Clubs	Dropped Clubs	Gain/ Loss Clubs	New Members	Charter Members	Reinstate Members	Transfer Members	Total Member Added	Total Members Dropped	Gain/ Loss Members
2013-2014	0	-1	-1	59	0	2	4	65	-114	-49
2014-2015	1	-1	0	61	33	1	2	97	-108	-11
2015-2016	0	-1	-1	48	0	5	5	58	-71	-13
2016-2017	0	0	0	62	1	1	3	67	-91	-24
2017-2018	0	0	0	61	0	0	7	68	-100	-32
Average	0	-1	0	58	7	2	4	71	-97	-26









MBR0065 Page 1 of 1 8/27/2018 9:27:10AM